### **BIRDVILLE INDEPENDENT SCHOOL DISTRICT**

**FINANCIAL REPORT** 

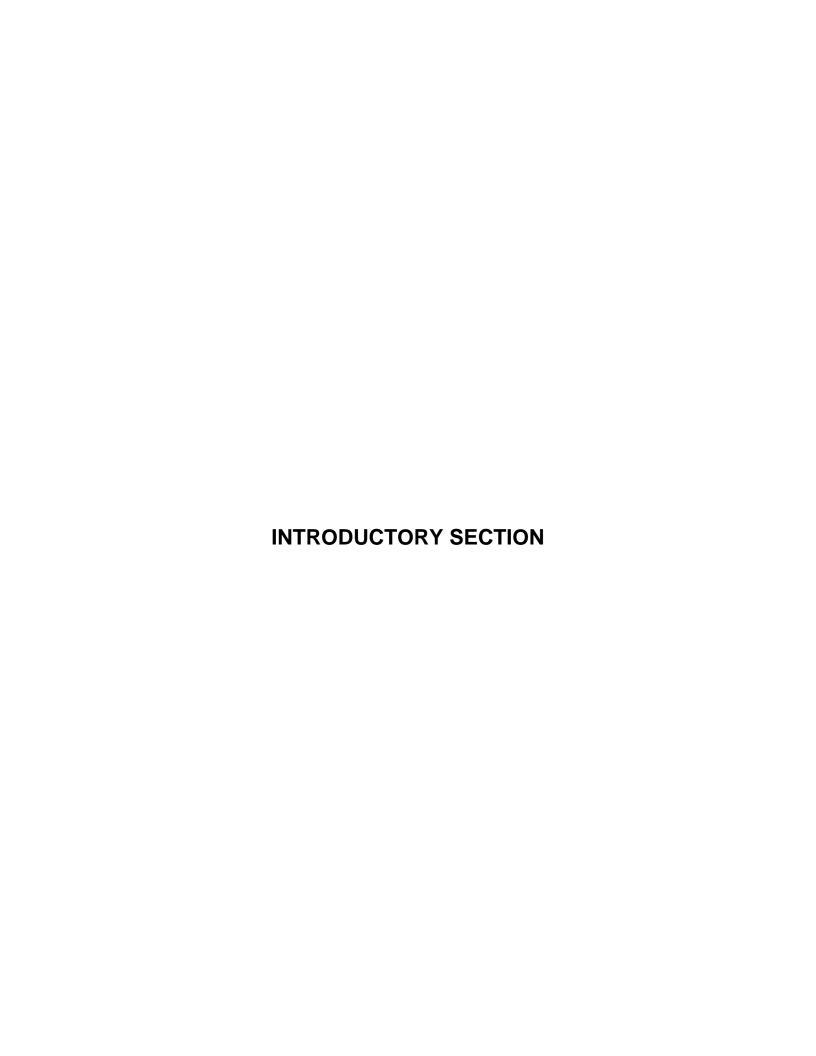
**JUNE 30, 2007** 

## BIRDVILLE INDEPENDENT SCHOOL DISTRICT TABLE OF CONTENTS

Pag	e Exh	ııbı
INTRODUCTORY SECTION		
Principal Officials1		
Certificate of Board		
FINANCIAL SECTION		
Independent Auditor's Report		
Management's Discussion and Analysis5		
Basic Financial Statements:		
Government Wide Statements:		
Statement of Net Assets	A-	.1
Statement of Activities	B-	.1
Governmental Fund Financial Statements:		
Balance Sheet	C-	1

## BIRDVILLE INDEPENDENT SCHOOL DISTRICT TABLE OF CONTENTS

	Page	Exhibit
Required Supplementary Information:		
Budgetary Comparison Schedule – General Fund	48	G-1
Notes to Required Supplementary Information	49	
Combining Statements:		
Combining Balance Sheet – Nonmajor Governmental Funds	50	H-1
Combining Statement of Revenues, Expenditures and Changes in Fund Balances – Nonmajor Governmental Funds	60	H-2
Required TEA Schedules		
Schedule of Delinquent Property Taxes Receivable	70	I-1
Schedule of Expenditures for Computations of Indirect Cost for 2006-2007	72	I-2
Fund Balance and Cash Flow Calculation Worksheet – General Fund – Unaudited	73	I-3
Budgetary Comparison Schedule – Child Nutrition Program	74	I-4
Budgetary Comparison Schedule – Debt Service Fund	75	I-5
FEDERAL AWARDS SECTION		
Report on Internal Control over Financial Reporting and on Compliance and Other Matters Based on an Audit of Financial Statements Performed in Accordance with Government Auditing Standards	76	
Report on Compliance with Requirements Applicable to Each Major Program and Internal Control Over Compliance in Accordance with OMB Circular A-133	78	
Schedule of Findings and Questioned Costs	80	
Schedule of Prior Audit Findings	82	
Corrective Action Plan	83	
Schedule of Expenditures of Federal Awards	84	I_1



### BIRDVILLE INDEPENDENT SCHOOL DISTRICT PRINCIPAL OFFICIALS 2006-2007 SCHOOL YEAR

### **BOARD OF TRUSTEES**

Ralph Kunkel President

Wanda Strong Vice President

David Pokluda Secretary

Joe Tolbert

**Dolores Webb** 

## BIRDVILLE INDEPENDENT SCHOOL DISTRICT CERTIFICATE OF BOARD

	Birdville Independent			
	School District	<u>Tarrant</u>	220-902	
	Name of Local Education Agency	County	County-District-Number No	
	•			
<u> </u>				
	,			
: _	We, the undersigned, certify that the	attached annua	I financial report of the above named	
1	**		·	
	ii.			
<u> </u>				
_11	\			
	•			
	approved disapprov	ed ed		
	f — 606097			
	**************************************			
	<u> </u>			
	Y			

Board of Trustees Birdville Independent School District

Management's discussion and analysis on pages 5 through 17 and budgetary comparison schedule – general fund on pages 48 and 49 are not a required part of the basic financial statements but are supplementary information required by accounting principles generally accepted in the Unites States of America. We have applied certain limited procedures, which consisted principally of inquiries of management regarding the methods of measurement and presentation of the required supplementary information. However, we did not audit the information and express no opinion on it.

Our audit was conducted for the purpose of forming opinions on the financial statements that collectively comprise the Birdville Independent School District's basic financial statements. The accompanying schedule of expenditures of federal awards is presented for purposes of additional analysis as required by U.S. Office of Management and Budget Circular A-133, Audits of States, Local Governments, and Non-Profit Organizations and in addition to the combining statements and the required TEA schedules listed in the table of contents, are not a required part of the financial statements. Such information, excluding the Fund Balance and Cash flow worksheet – General Fund (Exhibit I-3) marked unaudited on which we express no

### MANAGEMENT'S DISCUSSION AND ANALYSIS

This section of the Birdville Independent School District's (District's) annual financial report presents our discussion and analysis of the District's financial performance during the fiscal period ending June 30, 2007. It should be read in conjunction with the audited financial schedules and statements, which follow this section.

### FINANCIAL HIGHLIGHTS

At June 30, 2007, the District's assets exceeded its liabilities by \$39,512,028 (net assets). The Unrestricted Net Assets were \$22,098,375.

At the close of the fiscal year, the combined governmental fund balance was \$170,834,335, an increase of \$95,607,850 in comparison with the prior year. This increase resulted from the issuance of capital project bonds and the effect of changing the end of the fiscal year from August 31<sup>st</sup> to June 30th. The General Fund unrestricted, unreserved fund balance of \$33,354,693 represents approximately 19.5% of the combined governmental fund balance.

The District's total debt increased by \$79,788,949 (35%) during the current fiscal year. This increase is due to the issuance of over \$96 million in capital project bonds.

The General Fund unrestricted, unreserved fund balance increased by \$10,470,390 to \$33,354,693 during the 06-07 fiscal year representing 25.8% of the 06-07 General Fund expenditures.

### **OVERVIEW OF THE FINANCIAL STATEMENTS**

This discussion and analysis is intended to serve as an introduction to the District's basic financial statements. The District's financial statements consist of three components:

- 1) Government-wide financial statements
- 2) Fund financial statements
- 3) Notes to the financial statements

This report also contains other supplementary information in addition to the basic financial statements themselves.

### **Government-wide Financial Statements**

The Government-wide Financial Statements are designed to provide readers with a broad overview of the District's finances in a manner similar to a private-sector business.

The *Statement of Net Assets* presents information on all of the District's assets and liabilities. The value of assets less liabilities is reported as *net assets*. Over time, increases and decreases in net assets may serve as a useful indicator of whether the financial position of the District is improving or deteriorating.

The Statement of Activities presents information for all of the current year's revenue and

### Fiduciary funds

Fiduciary funds are used to account for resources held for the benefit of parties outside the government. Fiduciary funds are not reflected in the government-wide financial statements because the resources of those funds are *not* available to support the District's own programs. The District is the trustee, or fiduciary, for these funds and is responsible for ensuring that the assets reported in these funds are used for their intended purposes.

The basic fiduciary fund financial statement can be found on page 28 of this report.

### **Notes to the Financial Statements**

The notes provide additional information that is essential to a full understanding of the data provided in the government-wide and fund financial statements.

The notes to the financial statements can be found on pages 29-47 of this report.

#### Other information

In addition to the basic financial statements and accompanying notes, this report also includes certain *Required Supplementary Information* that further explains and supports the financial statements. Required supplementary information can be found on page 48 of this report.

### **Government-wide Financial Statements**

As noted earlier, net assets may serve over time as a useful indicator of a government's financial position. In the case of Birdville ISD, assets exceeded liabilities by \$39,512,028.

Table A-1

**Net Assets** 

The following graphs depict the District's sources of revenue for the years 2007 and 2006 as a percentage of total revenues.

Table A-3

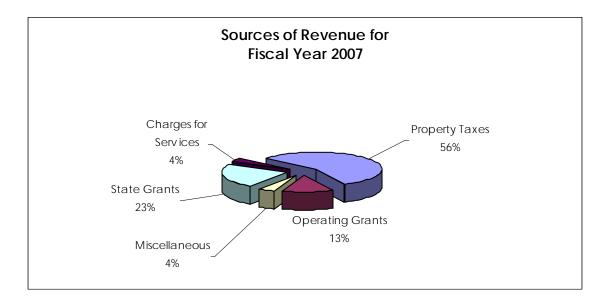


Table A-4



Table A-5 presents the cost of the District's largest programs as well as each program's *net cost* (total cost less fees generated by the activities and intergovernmental aid). The net cost shows the financial burden that was placed on the District's taxpayers by each of these functions. The cost of all *governmental* 

This increase in fund balance is due primarily to the change in the fiscal year. The debt service fund has a total fund balance of \$4,643,536, all of which is reserved for the payment of debt service.

### **General Fund Budgetary Highlights**

Over the course of the year, the District revised its budget several times. In accordance with Board Policy CE (Local), the district submits amendments during the course of the budget year to the Board of Trustees for approval.

In addition, at the end of every fiscal year, school districts across the state also adjust their year-end amended budgets to ensure all functional categories will have favorable

### **ECONOMIC FACTORS AND NEXT YEAR'S BUDGETS AND RATES**

For fiscal year 2007-2008, general fund revenues are budgeted to increase eight percent over 2006-2007 actual revenues. Passage of House Bill 1 in the May 2006 Special Session of the Texas Legislature required Texas school districts to compress their maintenance and operations (M&O) property tax rates to 88.67% and 66.67% of their

### CONTACTING THE DISTRICT'S FINANCIAL MANAGEMENT

This financial report is designed to provide our citizens, taxpayers, customers, and investors and creditors with a general overview of the District's finances and to demonstrate the District's accountability for the money it receives. If you have questions about this report or need additional financial information, contact the District's Finance Department.



### BIRDVILLE INDEPENDENT SCHOOL DISTRICT STATEMENT OF NET ASSETS JUNE 30, 2007

### BIRDVILLE INDEPENDENT SCHOOL DISTRICT STATEMENT OF ACTIVITIES FOR THE TEN MONTHS ENDED JUNE 30, 2007

EXHIBIT B-1

Net (Expense) Revenue and Changes in Net

		Program Revenues			Assets
	1	3	4		6
Data			Operating		Primary Gov.
Control		Charges for	Grants and	(	Governmental
Codes	Expenses	Services	Contributions		Activities
Primary Government: GOVERNMENTAL ACTIVITIES: Instruction Instructional Resources and Media Services	\$ 96,770,914 2,265,074	\$ 506,042	\$ 14,330,180 137,375	\$	(81,934,692) (2,127,699)

# BIRDVILLE INDEPENDENT SCHOOL DISTRICT RECONCILIATION OF THE GOVERNMENTAL FUNDS BALANCE SHEET TO THE STATEMENT OF NET ASSETS JUNE 30, 2007

Total Fund Balances - Governmental Funds	\$ 170,834,335
1 The District uses internal service funds to charge the costs of certain activities, such as self-insurance, to appropriate functions in other funds. The assets and liabilities of the internal service funds are included in governmental activities in the statement of net assets. The net effect of this consolidation is to increase net assets.	2,264,381
2 Capital assets used in governmental activities are not financial resources and therefore are not reported in fund financial statements.	315,401,279
3 Accumulated depreciation has not been included in the fund financial statements.	(152,026,120)
4 Bonds payable and capital leases have not been included in the fund financial statements.	(252,871,947)
5 Accreted interest on capital appreciation bonds is not capitalized in the fund financial statements.	(34,138,107)
6 Bond issuance costs are not capitalized in the fund financial statements.	1,608,131
7 Premiums on the issuance of bonds are not capitalized in the fund financial statements.	(14,884,780)
8 Revenue from property taxes reported as deferred revenue in the fund financial statements is recognized as revenue in the government-wide statements.	5,298,454
9 Accrued liabilities for compensated absences have not been recorded in the fund financial statements.	(2,348,363)
10 Interest is accrued on outstanding debt in the government-wide financial statements, whereas in the fund financial statements interest expenditures are recorded when due.	(3,389,094)
11 Deferred loss on refunding bonds issued has not been recorded in the fund financial statements.	3,763,859
19 Net Assets of Governmental Activities	\$ 39,512,028

### EXHIBIT C-3

## ${\tt BIRDVILLE\,INDEPENDENT\,SCHOOL\,DISTRICT}\\ {\tt STATEMENT\,OFREVENUES, EXPENDITURES, AND\,CHANGES\,IN\,FUND\,BALANCE}\\$

### GOVERNMENTALFUNDS

### FOR THE TEN MONTHS ENDED JUNE 30, 2007

Data Contro Codes	bl	10 General Fund		60 Capital Projects	Other Funds	Total Governmental Funds
	REVENUES:	01 177 917	¢	2 112 019 6	20 676 200	¢ 114.067.225
5700		91,177,817	<b>3</b>	3,113,018 \$	20,676,390	
5800	F 1 1 D D	47,562,521		-	5,494,515	53,057,036
5900	Federal Program Revenues	442,791			13,306,085	13,748,876
5020	Total Revenues					

114,967,225

EXHIBIT C-4

## BIRDVILLE INDEPENDENT SCHOOL DISTRICT RECONCILIATION OF THE GOVERNMENTAL FUNDS STATEMENT OF REVENUES, EXPENDITURES, AND CHANGES IN FUND BALANCES TO THE STATEMENT OF ACTIVITIES FOR THE TEN MONTHS ENDED JUNE 30, 2007

**Total Net Change in Fund Balances - Governmental Funds** 

\$

# BIRDVILLE INDEPENDENT SCHOOL DISTRICT RECONCILIATION OF THE GOVERNMENTAL FUNDS STATEMENT OF REVENUES, EXPENDITURES, AND CHANGES IN FUND BALANCES TO THE STATEMENT OF ACTIVITIES FOR THE TEN MONTHS ENDED JUNE 30, 2007

The premium on the current year bond issuance of bonds is recorded as an other	(9,324,528)
resource in the fund financial statements but is capitalized net of amortization in the government-wide financial statements.	(, , ,
The deferred loss on refunding bonds for the current year issuance is recorded as other use in the fund financial statements but is capitalized net of amortization in the government-wide financial statements.	451,436
Current year amortization on the loss on issuance of refunding bonds is not reflected in the fund financial statements but is shown as a reduction of the loss in the government-wide financial statements.	(439,558)
The current year change in accrued liabilities for compensated absences has not been recorded in the fund financial statements.	(161,849)
Current year issuance of bonds is shown as other financing resources in the fund financial statements but are increases to long-term debt in the government-wide statements.	(96,507,115)
Interest is accrued on outstanding debt in the government-wide financial statements, but interest is expended as due in the fund financial statements.	(1,499,399)
Revenues from property taxes are deferred in the fund financial statements until they are considered available to finance current expenditures but such revenues are recognized when assessed net of an allowance for uncollectible accounts in the government-wide statements.	675,303
Change in Net Assets of Governmental Activities	\$ 12,013,476

### BIRDVILLE INDEPENDENT SCHOOL DISTRICT STATEMENT OF NET ASSETS PROPRIETARY FUNDS JUNE 30, 2007

	Governmental Activities -
	Total
	Internal
	Service Funds
ASSETS	
Current Assets:	
Cash and Cash Equivalents	\$ 3,656,137
Total Assets	3,656,137
LIABILITIES	
Current Liabilities:	
Due to Other Funds	114,153
Accrued Expenses	1,277,603
Total Liabilities	1,391,756
NET ASSETS	
Unrestricted Net Assets	2,264,381
Total Net Assets	\$ 2,264,381

## BIRDVILLE INDEPENDENT SCHOOL DISTRICT STATEMENT OF REVENUES, EXPENSES, AND CHANGES IN FUND NET ASSETS PROPRIETARY FUNDS

### FOR THE TEN MONTHS ENDED JUNE 30, 2007

	Governmental Activities - Total	
	Internal	
	Service Funds	
OPERATING REVENUES:		
Charges for Services	\$ 916,074	
Other Revenues	63,417	
Total Operating Revenues	979,491	
NONOPERATING REVENUES (EXPENSES):		
Earnings from Temporary Deposits & Investments	156,387	
Total Nonoperating Revenues (Expenses)	156,387	
Change in Net Assets	1,135,878	
Total Net Assets - September 1 (Beginning)	1,128,503	
Total Net Assets - June 30 (Ending)	\$ 2,264,381	

### BIRDVILLE INDEPENDENT SCHOOL DISTRICT STATEMENT OF CASH FLOWS PROPRIETARY FUNDS FOR THE TEN MONTHS ENDED JUNE 30, 2007

	Governmental Activities - Total Internal Service Funds	
Cash Flows from Operating Activities:		
Cash Received from Quasi-External Charges	\$ 916,074	
Cash Payments for Insurance Claims	(916,074)	
Net Cash Provided by Operating		
Carl Elawa from Langetina Astinitian		
Cash Flows from Investing Activities:		
Interest and Dividends on Investments	156,387	
Net Increase in Cash and Cash Equivalents	156,387	
Cash and Cash Equivalents at Beginning of the Period:	3,499,750	
Cash and Cash Equivalents at the End of the Period:	\$	

Reconciliation of Operating Income to Net Cash

Provided by Operating Activities:

Operating M669 m447 1 S q 1 1 1 rg 597 -427 7 -16 re f Q BT 1 0 0 1 0 0608m/F\$Td(Net /F2 16C4r597 -446C4r9,750 )TjET597rio93instment re

Assets and Liabilities:

### BIRDVILLE INDEPENDENT SCHOOL DISTRICT STATEMENT OF FIDUCIARY NET ASSETS FIDUCIARY FUNDS JUNE 30, 2007

	Agency Fund
ASSETS	
Cash and Cash Equivalents	\$ 516,725
Total Assets	\$ 516,725
LIABILITIES	
Due to Student Groups	\$ 516,725
Total Liabilities	\$ 516,725

### BIRDVILLE INDEPENDENT SCHOOL DISTRICT NOTES TO BASIC FINANCIAL STATEMENTS

#### NOTE 1. SIGNIFICANT ACCOUNTING POLICIES

The Birdville Independent School District (District) is a public educational agency operating under the applicable laws and regulations of the State of Texas. It is governed by a seven member Board of Trustees that are elected by registered voters of the District. The District prepares its basic financial statements in conformity with U.S. Generally Accepted Accounting Principles (GAAP) promulgated by the Governmental Accounting Standards Board (GASB) and other authoritative sources identified in *Statement of Auditing Standards No. 69* of the American Institute of Certified Public Accountants. Additionally, the District complies with the requirements of the appropriate version of the Texas Education Agency (TEA) *Financial Accountability System Resource Guide* (FASRG) and the requirements of contracts and grants of agencies from which it receives funds. Effective September 1, 2006, the District changed its fiscal year from August 31 to June 30. The following is a summary of the more significant accounting policies of the District:

### A. Reporting Entity

For financial reporting purposes, management has considered all potential component units. The decision to include a potential component unit in the reporting entity was made by applying the criteria set forth in Governmental Accounting Standard Board (GASB) Statement No. 14, "The Financial Reporting Entity" as amended by GASB 39 "Determining Whether Certain Organizations are Component Units".

The Birdville Independent School District Foundation for Educational Excellence (Foundation) was found to be a component unit of the District and is included in the basic financial statements. The Foundation was created for the purpose of the assistance, development and maintenance of charitable, educational or specific programs or activities for the Birdville Independent School District. The Foundation's governing body is appointed by the Board of Trustees of the District and the Foundation provides all of its services to the District. As a result, a blended presentation has been used to report the financial information of this component unit.

### B. Government-Wide and Fund Financial Statements

The Statement of Net Assets and the Statement of Activities are government-wide financial statements. They report information on all of the Birdville Independent School District non-fiduciary activities with most of the interfund activities removed. Governmental activities include programs supported primarily by taxes, state foundation funds, grants and other intergovernmental revenues. Business-type activities include operations that rely to a significant extent on fees and charges for support.

The statement of activities demonstrates the degree to which the direct expenses of a given function are offset by program revenues. *Direct expenses* are those that are clearly identifiable with a specific function. *Program revenues* include 1) charges to customers or applicants who purchase, use or directly benefit from goods, services, or privileges provided by a given function and 2) grants and contributions that are restricted to meeting operational or capital requirements of a particular function. Taxes and other items not properly included among program revenues are reported as *general revenues*.

#### NOTE 1. SIGNIFICANT ACCOUNTING POLICIES - CONTINUED

# C. Measurement Focus, Basis of Accounting, and Financial Statement Presentation – continued

The Proprietary Fund Types and Fiduciary Funds are accounted for on a flow of economic resources measurement focus and utilize the accrual basis of accounting. This basis of accounting recognizes revenues in the accounting period in which they are earned and become measurable and expenses in the accounting period in which they are incurred and become measurable. The District applies all GASB pronouncements as well as the Financial Accounting Standards Board pronouncements issued on or before November 30, 1989, unless these pronouncements conflict or contradict GASB pronouncements. With this measurement focus, all assets and all liabilities associated with the operation of these funds are included on the fund Statement of Net Assets. Net assets are segregated into invested in capital assets net of related debt, restricted net assets, and unrestricted net assets.

#### D. Fund Accounting

The District reports the following major governmental funds:

The General Fund – The general fund is the District's primary operating fund. It accounts for all financial resources except those required to be accounted for in another fund. Major program revenues include local property taxes, state funding under the Foundation School Program, and interest earnings. Expenditures include all costs associated with the daily operations of the District except for specific programs funded by the federal or state government, food service, debt service, and capital projects.

Capital Projects Fund – The capital project fund is utilized to account for financial resources to be used for the acquisition or construction of major capital facilities. Such resources are derived from proceeds of General Obligation Bonds and interest earned on such monies and local sources designated for such purposes.

Additionally, the District reports the following non major fund type(s):

#### Governmental Funds:

Special Revenue Funds – The District accounts for resources restricted to, or designated for, specific purposes by the District or a grantor in a special revenue fund. Most Federal and some State financial assistance is accounted for in a Special Revenue Fund and sometimes unused balances must be returned to the grantor at the close of specified project periods.

Debt Service Fund – The debt service fund is utilized to account for the accumulation of resources for, and the payment of general long-term debt principal, interest, and related costs arising from general obligation bonds.

#### NOTE 1. SIGNIFICANT ACCOUNTING POLICIES - CONTINUED

#### D. Fund Accounting - continued

### Proprietary Funds:

Internal Service Funds – Revenues and expenses related to services provided to organizations inside the District on a cost reimbursement basis are accounted for in an internal service fund. The District's Internal Service Fund is a Worker's Compensation fund.

### Fiduciary Funds:

Agency Funds – The District accounts for resources held for others in a custodial capacity in agency funds. The District's Agency Fund is the Student Activity fund.

#### E. Cash and Cash Equivalents

The District's cash is comprised of demand accounts and imprest funds. All daily receipts are deposited to the demand accounts until the funds are invested under the terms of the District's depository contract. The District considers cash equivalents to be all highly liquid investments with initial maturities of ninety days or less from the date of purchase.

### F. Temporary Investments

In accordance with GASB Statement No, 31, the District's general policy is to report money market investments and short-term participating interest-earning investment contracts at amortized cost and to report nonparticipating interest-earning investment contracts using a cost-based measure. However, if the fair value of an investment is significantly affected by the impairment of the credit standing of the issuer or by other factors, it is reported at fair value. All other investments are reported at fair value unless a legal contract exists which guarantees a higher value. The term "short-term" refers to investments which have a remaining term of one year or less at the time of purchase. The term "nonparticipating" means that the investment's value does not vary with market interest rate changes.

#### G. Inventory

Inventories on the balance sheet consist of material and supplies and are recorded at first-in, first-out (FIFO) cost. The District follows the consumption method of accounting whereby supplies and materials are recorded as expenditures when utilized.

#### H. Compensated Absences

Five vacation days may be carried over beginning June 1 and must be used by November 1 of the same year. The accrual is considered immaterial and has not been recorded.

#### NOTE 1. SIGNIFICANT ACCOUNTING POLICIES - CONTINUED

### H. Compensated Absences – continued

Leave days are earned at a rate of five State and five local sick days per year. The State days accrue with no limit and the local days may accrue to a maximum of 100 days. For those employees retiring after June 30, 2004, the date of May 31, 2003, is established as a cap for the compensation of unused paid leave at retirement or death. This capped amount shall be used to determine an employee's, or the beneficiary of a deceased employee's, maximum compensation for unused leave at the time of retirement or death. The employee shall have his or her capped amount compensation reduced by 20 percent. If retirement does not occur prior to July 1, 2005, the employee shall have his or her capped amount compensation reduced by an additional 20 percent for an approximate 40 percent reduction. If after the approximate 40 percent reduction an employee qualifies for an amount greater than \$10,000, that amount shall remain his or her capped amount until the time of retirement or death. This amount cannot be exceeded but shall be reduced if the number of unused state and local leave days accumulated in the District, multiplied by 50 percent of the employee's daily rate of pay, results in an amount less than the established capped amount at the time of retirement or death. If the 40 percent reduction reduces an employee's benefit below \$10,000, then the benefit amount may increase to a maximum of \$10,000 with the accumulation of additional local and state leave days. This benefit shall be determined by multiplying 50 percent of the employee's daily rate of pay by the number of unused accumulated state and local days up to a maximum of 100 days earned in the District at the time of retirement or death.

An employee who qualified for retirement benefits from the Teacher Retirement System of Texas and who was hired after May 31, 2003, or the beneficiary of a deceased employee who was hired after May 31, 2003, shall be eligible to receive a maximum \$10,000 compensation benefit at retirement. This benefit shall be determined by calculating 50 percent of the employee's daily rate of pay multiplied by the number of local leave days up to a maximum of 100 days earned in the District, to include days earned in the current school year, at the time of retirement or death.

The accrual for accumulated unpaid sick leave benefits has been recorded in the government-wide financial statements.

#### I. Account Code Reporting

In accordance with Texas Education Code, the District has adopted and installed an accounting system, which meets at least the minimum requirements prescribed by the State Board of Education and approved by the State Auditor. Specifically, the District's accounting system uses codes and the code structure prescribed by TEA in the Resource Guide. Mandatory codes are recorded in the order provided in that section.

#### NOTE 1. SIGNIFICANT ACCOUNTING POLICIES - CONTINUED

### J. Accounting Estimates

The preparation of financial statements in conformity with U.S. generally accepted accounting principles requires management to make estimates and assumptions that affect the reported amounts of assets and liabilities and disclosure of contingent assets and liabilities at the date of the financial statements and the reported amounts of revenues and expenditures/expenses during the reporting period. Actual results could differ from those estimates.

The amount of state foundation revenue a school district earns for a year can and does vary until the time when final values for each of the factors in the formula becomes available. Availability can be as late as midway into the next fiscal year. It is at least reasonably possible that the foundation revenue estimate as of June 30, 2007 will change.

#### **K. Property Taxes**

Property taxes are levied by October 1 on the assessed value listed as of the January 1 for all real and business personal property located in the District in conformity with Subtitle E, Texas Property Tax Code. Taxes are due on receipt of the tax bill and are delinquent if not paid before February 1 of the year following the year in which imposed. On January 31 of each year, a tax lien attaches to property to secure the payment of all taxes, penalties, and interest ultimately imposed. Property tax revenues are considered available (1) when they become due or past due and receivable within the current period and (2) when they are expected to be collected during a 60-day period after the close of the school fiscal year.

Delinquent taxes are prorated between maintenance and debt service based on rates adopted for the year of the levy. Allowances for uncollectible taxes within the General and Debt Service Funds are based upon historical experience in collecting property taxes. The District is prohibited from writing off real property taxes without specific statutory authority from the Texas Legislature.

#### L. Capital Assets

Capital assets, which include land, buildings, furniture and equipment, are reported in the applicable governmental or business-type activities columns in the government-wide financial statements. Capital assets are defined by the District as assets with an initial, individual cost of more than \$5,000 and an estimated useful life in excess of two years. Such assets are recorded at historical cost or estimated historical cost if purchased or constructed. Donated capital assets are recorded at estimated fair market value at the date of donation.

The costs of normal maintenance and repairs that do not add to the value of the asset or materially extend asset lives are not capitalized. Major outlays for capital assets and improvements are capitalized as projects are constructed.

#### NOTE 1. SIGNIFICANT ACCOUNTING POLICIES - CONTINUED

### L. Capital Assets – continued

Buildings, furniture and equipment of the District are depreciated using the straight line method over the following estimated useful lives:

Assets	<u>Years</u>
Buildings	15-45
Vehicles	5-10
Office equipment	5-15
Computer equipment	3-10

### M. Long-Term Debt

In the government-wide financial statements, and proprietary fund types in the fund financial statements, long-term debt and other long-term obligations are reported as liabilities in the applicable governmental activities, business-type activities, or proprietary fund type statement of net assets. Bond premiums and discounts, as well as issuance costs, are deferred and amortized over the life of the bonds using the effective interest method. Bonds payable are reported net of the applicable bond premium or discount. Bond issuance costs are reported as deferred charges and amortized over the term of the related debt.

In the fund financial statements, governmental fund types recognized bond premiums and discounts, as well as bond issuance costs, during the current period. The face amount of debt issued is reported as other financing sources. Premiums received on debt issuances are reported as other financing sources, while discounts on debt issuances are reported as other financing uses.

### NOTE 2. STEWARDSHIP, COMPLIANCE, AND ACCOUNTABILITY

For the ten months ended June 30, 2007 the District over expended budgeted amounts at the functional levels in function 34, Student Transportation, in the general fund and function 35, Food Services, in the Child Nutrition Program, a non-major special revenue fund.

# NOTE 3. BONDED DEBT PAYABLE

Bonded debt payable as of June 30, 2007 is as follows:

Description	Interest Rate Payable	Amount of Original Issue	Amount Outstanding 9-01-06	Issued Current Year	Refunded Current Year	Retired Current Year	Amount Outstanding 6/30/07
Unlimited Tax School Building and Refunding Bonds Series 1994	2.50-5.50	\$59,525,000	\$1,171,246	\$ -	\$ -	\$ 606,246	\$ 565,000
Unlimited Tax School Building Bonds Series 1997	3.90-5.60	31,189,385	19,639,324	-	2,405,000	783,658	16,450,666
Unlimited Tax School Building Bonds Series 1997A	4.10-5.40	27,995,000	5,570,000	-	-	805,000	4,765,000
Unlimited Tax School Building Bonds Series 1997B	3.90-5.00	7,385,000	6,075,000	-	-	2,035,000	4,040,000
Unlimited Tax Building Bonds Series 1998	3.70-4.90	9,495,589	7,549,835	-	-	363,842	7,185,993
Unlimited Tax School Building and Refunding Bonds Series 1999	4.60-6.27	11,827,132	10,923,757	-	-	505,000	10,418,757
Unlimited Tax School Building Bonds Series 2000	5.30-6.79	10,140,000	9,824,488	-	7,400,56	5 239,337	2,184,586
Unlimited Tax School Building and Refunding Bonds Series 2002	3.88-5.54	15,673,486	15,673,486	-	-	111,471	15,562,015
Unlimited Tax Refundir Bonds Series 2002A	ng 3.88-5.54	22,725,000	10,475,000	-	-	2,620,000	7,855,000
Unlimited Tax Refundir Bonds Series 2003	ng 5.00	19,925,000	19,925,000	-	-	-	19,925,000
Unlimited Tax Refundir Bonds Series 2004	ng 3.00-5.00	25,701,186	25,701,186	-	-	-	25,701,186
Unlimited Tax School Building Bonds Series 2006	3.26-4.23	40,315,000	40,315,000	-	-	-	40,315,000
Unlimited Tax School Building and Refunding Bonds Series 2007	3.26-4.23	96,507,115		96,507,115			96,507,115
Total bonded debt payable			\$172,843,322	<u>\$ 96,507,115</u>	<u>\$ 9,805,565</u>	<u>\$8,069,554</u>	<u>\$251,475,318</u>

#### NOTE 3. BONDED DEBT PAYABLE - CONTINUED

The debt service requirements on the above bonds are as follows:

Due Fiscal Year Ending June 30	Principal	Interest	Total
2008	\$ 17,089,841	\$ 9,441,657	\$ 26,531,498
2009	16,516,375	8,390,281	24,906,656
2010	17,478,899	7,817,728	25,296,627
2011	10,785,647	14,807,713	25,593,360
2012	11,491,400	14,337,902	25,829,302
2013-2017	63,783,283	62,409,062	126,192,345
2018-2022	45,594,905	71,849,038	117,443,943
2023-2027	24,564,968	25,349,126	49,914,094
2028-2032	44,170,000	5,742,250	49,912,250
	<u>\$251,475,318</u>	\$220,144,757	<u>\$471,620,075</u>

Bonded debt payable is collateralized by revenue from the District's tax collections. In prior years, the District issued \$35,728,426 in General Obligation Bonds to decrease \$35,728,426 in School Building Bonds then outstanding. Of the \$35,728,426 of bonds originally decreased, \$21,068,426 remains outstanding at June 30, 2007.

In February of 2007, the District issued General Obligation and Refunding Bonds. A portion of these bonds was used to refund Series 1997 bonds and 2018 through 2021 maturities of Series 2000 bonds. The refunding resulted in a difference between the reacquisition price and the net carrying amount of the old debt of \$451,436. This difference, reported in the accompanying financial statements as a deduction from bonds payable, is being charged to operations through the year 2021 using the straight-line method. The City completed the refunding to reduce its total debt service payments over the next fourteen years by \$3,276,700 and to obtain an economic gain (difference between the present values of the old and new debt service payments) of \$2,217,788.

#### **NOTE 4. CAPITAL LEASES**

The District has e84.5 4\$JT0.Twβ Twas total debt011 Tci

# NOTE 4. CAPITAL LEASES - CONTINUED

Year Ending June 30	
2008 2009 2010 2011	\$ 906,468 280,737 221,425 
Minimum lease payments Less amount representing interest	1,496,139 <u>99,510</u>
Present value of net minimum lease payments	<u>\$1,396,629</u>

Included in Fixed Assets is \$17,611,114 for equipment and buses related to capital leases and \$14,912,540 in accumulated depreciation.

# NOTE 5. ACCUMULATED UNPAID SICK LEAVE BENEFITS

On retirement or death of certain employees, the District pays any accrued sick leave in a lump sum payment to such employee or his/her estate. A summary of changes in the accumulated sick leave follows:

Balance, September 1, 2006	\$ 2,186,514
New entrants and salary increments Payments to participants	435,085 (273,236)
Balance, June 30, 2007	\$ 2,348,363

### NOTE 6. CHANGES IN LONG-TERM LIABILITIES

Long-term activity for the ten months ended June 30, 2007 was as follows:

	Beginning Balance	Additions	Reductions	Ending Balance	Due Within One Year
	Dalarice	Additions	<u>INEGUCTIONS</u>	Dalarice	One real
<b>Governmental Activities</b>					
Bonds and Notes Payable					
General Obligation Bonds	\$172,843,322	\$ 96,507,115	\$ 17,875,119	\$251,475,318	\$ 17,089,841
Accreted Interest	35,713,845	6,627,227	8,202,965	34,138,107	6,692,558
Capital Leases	2,456,511	391,011	1,450,893	1,396,629	864,955
Compensated Absences	2,186,514	435,085	273,236	2,348,363	273,236
Deferred Gain (Loss)					
on Bond Refunding	(3,751,981)	(451,436)	<u>(439,558</u> )	(3,763,859)	(439,558)
Total Governmental Activities					
Long-term Liabilities	<u>\$ 209,448,210</u>	<u>\$103,509,002</u>	<u>\$ 27,362,655</u>	<u>\$ 285,594,558</u>	<u>\$ 24,481,032</u>

#### NOTE 8. DEPOSITS AND INVESTMENTS

The District's funds are required to be deposited and invested under the terms of a depository contract. The depository bank deposits for safekeeping and trust with its agent bank, approved pledged securities in an amount sufficient to protect District funds on a day-to-day basis during the period of the contract. The pledge of approved securities is waived only to the extent of the depository bank's dollar amount of Federal Deposit Insurance Corporation ("FDIC") insurance.

The Public Funds Investment Act (Government Code Chapter 2256) contains specific provisions in the areas of investment practices, management reports and establishment of appropriate policies. Among other things, it requires the District to adopt, implement, and publicize an investment policy. That policy must address the following areas: (1) safety of principal and liquidity, (2) portfolio diversification, (3) allowable investments, (4) acceptable risk levels, (5) expected rates of return, (6) maximum allowable stated maturity of portfolio investments, (7) maximum average dollar-weighted maturity, allowed based on the stated maturity date for the portfolio, (8) investment staff quality and capabilities, (9) and bid solicitation preferences for certificates of deposit. Statutes and the District's investment policy authorized the District to invest in the following investments as summarized in the table below:

Authorized	Maximum	Maximum Percentage	Maximum Investment
		•	
Investment Type	Maturity	of Portfolio	in One Issuer
U.S. Treasury obligations	10 years	none	none
U.S. Agency obligations	10 years	none	none
State of Texas securities	10 years	none	none
Collateralized mortgage obligations	10 years	none	none
Certificates of deposit	none	none	none
Repurchase agreements	90 days	none	none
Securities lending program	1 year	none	none
Banker's acceptance	270 days	none	none
Commercial paper	270 days	none	none
No-load mutual funds	2 years	15%	none
Guaranteed investment contracts	5 years	none	none
Public funds investment pool	N/A	none	none

The Act also requires the District to have independent auditors perform test procedures related to investment practices as provided by the Act. The district is in substantial compliance with the requirements of the Act and with local policies.

Cash and investments as of June, 30 2007 are classified in the accompanying financial statements as follows:

Primary government	\$ 182,659,371
Fiduciary funds	516,725
	\$ 183,176,09 <u>6</u>

#### NOTE 8. DEPOSITS AND INVESTMENTS - CONTINUED

Cash and investments as of June 30, 2007 consist of the following:

Deposits with financial institutions	\$ 8,051,089
Investments	<u> 175,125,007</u>
	<u>-                                    </u>
	<u>\$ 183,176,096</u>

### **Disclosures Relating to Interest Rate Risk**

Interest rate risk is the risk that changes in market interest rates will adversely affect the fair value of an investment. Generally, the longer the maturity of an investment the greater the sensitivity of its fair value to changes in market interest rates. One of the ways that the District manages its exposure to interest rate risk is by investing mainly in investment pools which purchase a combination of shorter term investments with an average maturity of less then 29 days thus reducing the interest rate risk. The District monitors the interest rate risk inherent in its portfolio by measuring the weighted average maturity of its portfolio. The District has no specific limitations with respect to this metric.

As of June 30, 2007, the District had the following investments:

Investment Type	A	mount	Weighted Average <u>Maturity</u>
TexPool	\$ 50	,790,463	32 days
Lone Star		998,610	37 days
MBIA	2	2,084,950	47 days
Repurchase Agreement U.S. Treasury and U.S.	89	9,786,008	N/A
Agency securities	31	,464, <u>976</u>	201 days
	<u>\$ 175</u>	5,125,007	

As of June 30, 2007 the District did not invest in any securities which are highly sensitive to interest rate fluctuations.

### **Disclosures Relating to Credit Risk**

Generally, credit risk is the risk that an issuer of an investment will not fulfill its obligation to the holder of the investment. This is measured by the assignment of a rating by a nationally recognized statistical rating organization. Presented below is the minimum rating required by (where applicable) the Public Funds Investment Act, the District's investment policy, or debt agreements, and the actual rating as of year end for each investment type.

NOTE 8. DEPOSITS AND INVESTMENTS - CONTINUED

		Minimum Legal	Rating as of
Investment Type	Amount	Rating	June 30, 2007
Texpool	\$ 50,790,463	AAA	AAAm
Lone Star	998,610	AAA	AAA
MBIA	2,084,950	AAA	AAA
Repurchase Agreement	89,786,008	N/A	N/A
U.S. Treasury and U.S.			
Agency securities	31,464,976	N/A	N/A

#### **Concentration of Credit Risk**

The investment policy of the District contains no limitations on the amount that can be invested in any one issuer. As of June 30, 2007, other than external investment pools and securities guaranteed by the U.S. Government, the District did not have 5% or more of its investment with one issuer.

#### Custodial Credit Risk

Custodial credit risk for deposits is the risk that, in the event of the failure of a depository financial institution, a government will not be able to recover its deposits or will not be able to recover collateral securities that are in the possession of an outside party. The custodial credit risk for investments is the risk that, in the event of the failure of the counterparty to a transaction, a government will not be able to recover the value of its investment or collateral securities that are in the possession of another party. The Public Funds Investment Act and the District's investment policy do not contain legal or policy requirements that would limit the exposure to custodial credit risk for deposits or investments, other than the following provision for deposits: The Public Funds Investment Act requires that a financial institution secure deposits made by state or local governmental units by pledging securities in an undivided collateral pool held by a depository regulated under state law (unless so waived by the governmental unit). The market value of the pledged securities in the collateral pool must equal at least the bank balance less the FDIC insurance at all times.

As of June 30, 2007 the District deposits with financial institutions in excess of federal depository insurance limits were fully collateralized.

In addition, the following is disclosed regarding coverage of combined balances on the date of the highest deposit:

#### NOTE 9. RETIREMENT PLAN

Plan Description. The District contributes to the Teacher Retirement System of Texas (TRS), a cost-sharing multiple employer defined benefit pension plan. TRS administers retirement and disability annuities, and death and survivor benefits to employees and beneficiaries of employees of the public school systems of Texas. It operates primarily under the provisions of the Texas Constitution, Article XVI, Sec. 67 and Texas Government Code, Title 8, Subtitle C. TRS also administers proportional retirement benefits and service credit transfer under Texas Government Code, Title 8, Chapters 803 and 805, respectively. TRS issues a publicly available financial report that includes financial statements and required supplementary information for the defined benefit pension plan. That report may be obtained by writing to the TRS Communications Department, 1000 Red River Street, Austin, Texas 78701-2698, by calling the TRS Communications Department at 1-800-223-8778, or by downloading the report from the TRS Internet website, www.trs.state.tx.us, under the TRS Publications heading.

Funding Policy. State law provides a state contribution rate of 6.0% and a member contribution rate of 6.4% for fiscal years 2005, 2006 and 2007. In certain instances, the reporting district is required to make all or a portion of the state's 6.0% contribution. Contribution requirements are not actuarially determined but are legally established each biennium pursuant to the following state funding policy: (1) the state constitution requires the legislature to establish a member contribution rate of not less than 6.0% of the member's annual compensation and a state contribution rate of not less than 6.0% and not more than 10.0% of the aggregate annual compensation of all members of the system during that fiscal year; (2) a state statute prohibits benefit improvements or contribution reductions if, as a result of the particular action, the time required to amortize TRS's unfunded actuarial liabilities would be increased to a period that exceeds 31 years or, if the amortization period already exceeds 31 years, the period would be increased by such action. contributions to TRS made on behalf of the District's employees and reflected in the District's basic financial statements as both revenue and expenditures for the years ended August 31, 2005, 2006 and June 30, 2007 were \$6,393,351, \$6,585,036 and \$6,087,716, respectively. The District paid additional state contributions for the years ended August 31, 2005, 2006 and June 30, 2007 in the amount of \$1,262,699, \$1,252,681 and \$1,251,956, respectively, on a portion of the employees' salaries that exceeded the statutory minimum.

#### **NOTE 10. RISK MANAGEMENT**

The District is exposed to various risks of loss related to torts; theft of, damage to and destruction of assets; errors and omissions; and natural disasters for which the District carries commercial insurance.

#### NOTE 10. RISK MANAGEMENT - CONTINUED

In years prior to 1998, the District maintained a self-insured workers' compensation plan. For this plan, stop-loss coverage was in effect for individual claims exceeding \$200,000 with an aggregate limit of \$850,000 for claims incurred during the fiscal year 1996 and \$1,000,000 for claims incurred during fiscal years 1997 and 1998. Effective September 1, 1998 through August 31, 2000 the District obtained commercial insurance to cover its risk of loss from workers' compensation claims occurring from these dates. Effective September 1, 2001 the District again maintains a self-insured workers' compensation plan. For this plan, stop-loss coverage is in effect for claims exceeding \$200,000 with an aggregate limit of \$1,000,000. Settled claims have not exceeded the aggregate coverage in any of the past three fiscal years. Insurance coverage has not been reduced for the year from the prior year. Self-insurance fund revenues and expenses are recognized on the accrual basis. Unpaid claims filed prior to June 30 and subsequently approved by the administrator of the plan are recorded as a liability.

The claims liability of \$1,277,603 reported in the self-insurance fund at June 30, 2007 is based on an actuarial review of claims pending and an estimate of incurred but not reported claims. Changes in the fund's claims liability amount for the ten months ended June 30, 2007 and year ended August 31, 2006 are as follows:

	2007	2006
Liability, beginning of year Current year claims and changes in estimates Claim payments	\$ 1,867,202 (63,417) (526,182)	\$ 2,023,109 748,613 (904,520)
Liability, end of year	\$ 1,277,603	\$ 1,867,202

#### NOTE 11. COMMITMENTS AND CONTINGENCIES

The District participates in numerous state and federal grant programs, which are governed by various rules and regulations of the grantor agencies. Costs charged to the respective grant programs are subject to audit and adjustment by the grantor agencies; therefore, to the extent that the District has not complied with the rules and regulations governing the grants, refunds of any money received may be required and the collectibility of any related receivable may be impaired. In the opinion of the District, there are no significant contingent liabilities relating to compliance with the rules and regulations governing the respective grants; therefore, no provision has been recorded in the accompanying general purpose financial statements for such contingencies.

The District was obligated at June 30, 2007, under long-term contracts for construction, renovations, and repair of various facilities with an aggregate remaining balance of \$30,309,826.

# BIRDVILLE INDEPENDENT SCHOOL DISTRICT

# NOTE 14. INTERFUND BALANCES AND ACTIVITIES

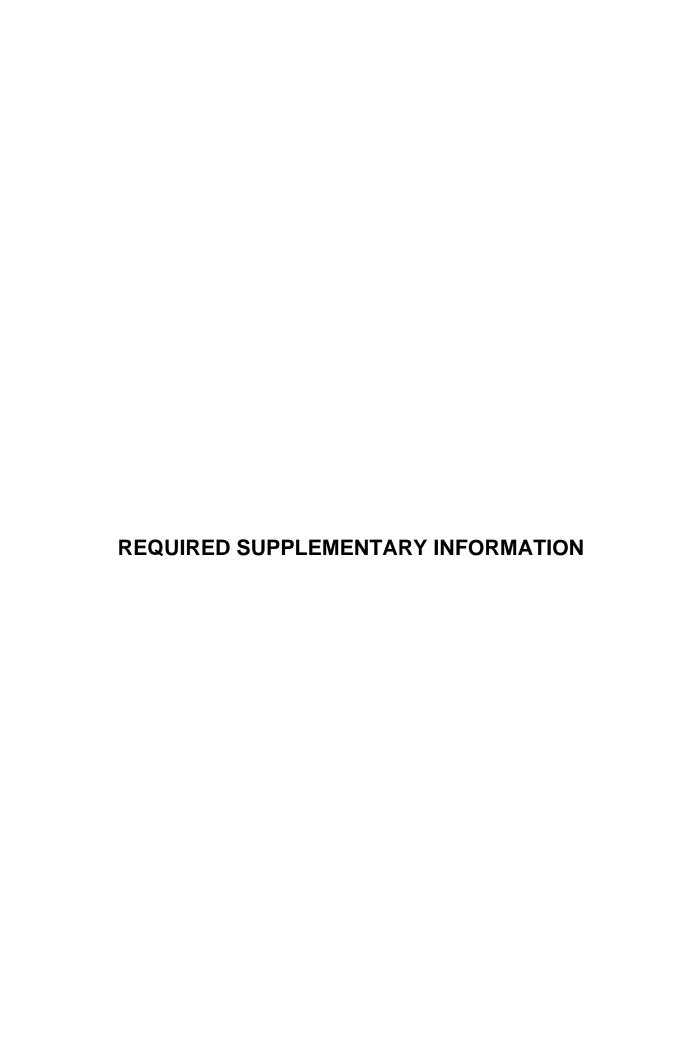
Interfund balances at June 30, 2007 consisted of the following individual fund balances:

	Due To	Due From	Purpose
General Fund:			
Special Revenue Funds	\$ 6,112,317	\$ 156,377	Deficit of pooled cash/ reimbursement of expenditures
Debt Service Fund		430,788	Interest earnings not yet transferred
Capital Projects Fund		1,940,926	Reimbursement of expenditures
Internal Service Fund	<u>114,153</u>		Reimbursement of expenditures
Total General Fund	6,226,470	2,528,091	
Special Revenue Funds: General Fund	156,377	6,112,317	Deficit of pooled cash/
	100,077	0,112,317	reimbursement of expenditures
Debt Service Fund:	400 700		
General Fund	430,788	-	Interest earnings not yet transferred
Proprietary Fund:			
Internal Service Fund	-	114,153	Reimbursement of expenditures
Capital Projects Fund:			
General Fund	1,940,926		Reimbursement of expenditures
Totals	<u>\$ 8,754,561</u>	<u>\$ 8,754,561</u>	

All amounts due are scheduled to be repaid within one year.

The following transfers were made between funds during the ten months ended June 30, 2007:

0 15 1	Transfers In	Transfers Out	Purpose
General Fund: Special Revenue Funds Capital Projects Fund Total General Fund	\$ 104,821 <u>76,536</u> 181,357	\$ 376,696 - 376,696	Reimbursement of expenditures Close out old funds
Special Revenue Funds: General Fund	376,696	104,821	Reimbursement of expenditures
Capital Projects Fund: General Fund		<u>76,536</u>	Close out old funds
Totals	<u>\$ 558,053</u>	\$ 558,053	



# EXHIBIT G-1

# BIRDVILLE INDEPENDENT SCHOOL DISTRICT BUDGETARY COMPARISON SCHEDULE GENERAL FUND

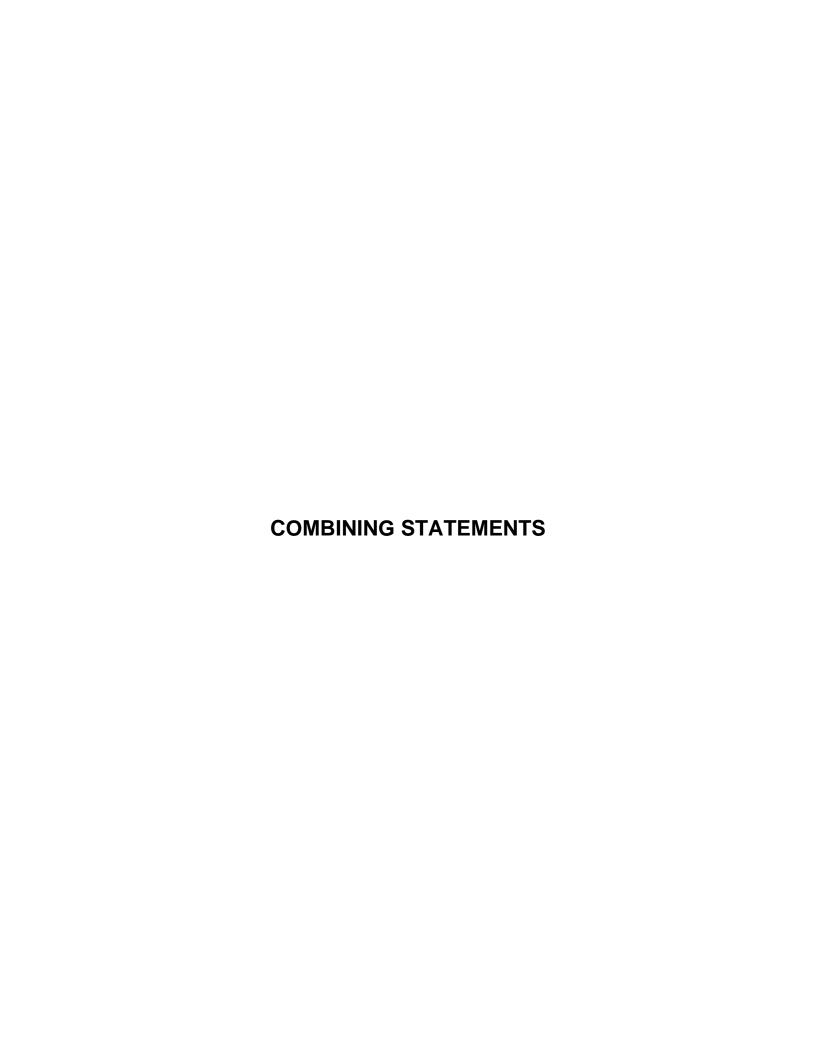
# FOR THE TEN MONTHS ENDED JUNE 30, 2007

Data Control		Budgeted A	Amo	unts	tual Amounts AAP BASIS)	Fi	riance With nal Budget
Codes	(	Original		Final			Negative)
REVENUES:							
5700 Total Local and Intermediate Sources	\$	88,948,687	\$	89,091,237	\$ 91,177,817	\$	2,086,580
5800 State Program Revenues		55,328,344		55,328,344	47,562,521		(7,765,823)
5900 Federal Program Revenues		390,000		390,000	442,791		52,791
5020 Total Revenues		144,667,031		144,809,581	139,183,129		(5,626,452)
EXPENDITURES:							
Current:							
0011 Instruction		83,553,988		83,662,864	80,763,795		2,899,069
0012 Instructional Resources and Media Services		2,274,882		2,276,882	1,978,686		298,196
0013 Curriculum and Instructional Staff Development		418,275		448,275	415,671		32,604
0021 Instructional Leadership		2,121,375		2,121,375	1,949,903		171,472
0023 School Leadership		9,180,176		9,190,258	9,034,140		156,118
0031 Guidance, Counseling and Evaluation Services		4,505,344		4,544,969	4,484,183		60,786
0032 Social Work Services		156,128		156,128	128,528		27,600
0033 Health Services		1,812,851		1,812,961	1,790,904		22,057
		3,052,914		3,052,914	3,187,877		

# BIRDVILLE INDEPENDENT SCHOOL DISTRICT NOTES TO REQUIRED SUPPLEMENTARY INFORMATION

#### **BUDGETARY DATA**

The Board of Trustees adopts an "appropriated budget" on a GAAP basis for the General Fund, Food Service Fund which is included in the Special Revenue funds and Debt Service Fund. The District is required to present the adopted and final amended budgeted revenues and expenditures for each of these funds. The District compares the final



# BIRDVILLE INDEPENDENT SCHOOL DISTRICT COMBINING BALANCE SHEET

224	225	226	227	228	240	244	255
IDEA - Part B	National	Vocational Ed	ESEA II,A				
Formula	Preschool	Discretionary	Deaf	Preschool	Breakfast and	Basic	Training and
				Deaf	Lunch Program	Grant	Recruiting

# BIRDVILLE INDEPENDENT SCHOOL DISTRICT

IDEA E	280 - Part C arly vention	284 Smaller Learning Communities		Em Iı	289 ergency npact Aid	339 SSA - Voc. Ed Other Program Improvement		S Title	SSA Professional staff				SSA Title II, D		SSA Title II, D		SSA Title II, D		SSA Title II, D		Staff	Visually		Sc	386 ional Day shool for ne Deaf
\$	-	\$	-	\$	5,729	\$	-	\$	-	\$	54,475	\$	_	\$	_										
	-		-		-		-		-		-		-		-										
	-		-		-		-		-		-		-		-										
	1,842		167,566		-		-		-		-		-		-										
	-		-		-		-		-		-		8,617		23,265										
	-		-		-				-		-		-		-										
\$	1,842	\$	167,566	\$	5,729	\$	-	\$	-	\$	54,475	\$	8,617	\$	23,265										
\$		\$		\$		\$		\$		\$		\$		\$											
Ψ	_	Ψ	-	Ψ	_	Ψ	_	Ψ	_	Ψ	_	Ψ	<u>-</u>	Ψ	_										
	-		-		-		_		_		-		8,617		23,265										
	1,842		167,566		-		-		-		-		-		-										
	-		-		5,729		-		-		-		-		-										
	-		-		-		-		-		-		-		-										
	1,842	_	167,566		5,729		-		-		-	_	8,617	_	23,265										
	_		_		_		_		_		_		_		_										
	-		_		_		-		-		-		-		_										
	-		-		-		-		-		-		-		-										
	-		-		-				-		54,475		-		-										
											54,475		-		-										
\$	1,842	\$	167,566	\$	5,729	\$		\$		\$	54,475	\$	8,617	\$	23,265										

# BIRDVILLE INDEPENDENT SCHOOL DISTRICT COMBINING BALANCE SHEET NONMAJOR GOVERNMENTAL FUNDS JUNE 30, 2007

Control			

397 Advanced Placement Incentives		Placement Incentives		399 Investment Capital Funds		401 Optional Extended Year Program		404 Student Success Initiative		409 Basic Skills Program High School		411 Technology Allotment		Int	413 Celecom frastruct. Fund	414 Texa Readi Initiat	
\$	19,265	\$	-	\$	51,411	\$	191,641	\$	23,740	\$	-	\$	32,829	\$	-		
	-		-		-		-		-		-		-		-		
	-		-		-		-		-		-		-		-		
	-		12,879		-		-		-		<del>-</del>		-		-		
	-		-		-		-		-		124,495		-		-		
															-		
\$	19,265	\$	12,879	\$	51,411	\$	191,641	\$	23,740	\$	124,495	\$	32,829	\$	-		
\$	_	\$	_	\$	_	\$	79,992	\$	-	\$	_	\$	-	\$	-		
	-		-		-		-		-		-		-		-		
	-		-		-		-		-		124,495		-		-		
	-		12,879		-		-		-		-		-		-		
	-		-		-		-		-		-		-		-		
					51,411										-		
	-		12,879		51,411		79,992		-		124,495		-		-		
	_		_		_		_		_		_		_		_		
	-		-		-		-		-		_		-		-		
	-		-		-		-		-		-		-		-		
	19,265		-		-		111,649		23,740		-		32,829		-		

# BIRDVILLE INDEPENDENT SCHOOL DISTRICT COMBINING BALANCE SHEET NONMAJOR GOVERNMENTAL FUNDS

JUNE 30, 2007

	418	421	428	429	
Data	Employee	Master		Other State	
Control	Health	ReadingNRm /	F2E11g3b.0301b0Tb1 0	Ts 023qh(e4241)TjETq	1 1 0 Tf (
Codes	Insurance	Teacher	Allotment	Revenue Funds	
ASSETS					
Cash and Cash Equivalents	-	4,500	-	19,375	

	461 Campus	Bee	l81 cause	Lo	482 ocal Deaf	Cor	484 anecting ath and		487		488 ronmental Study	Gui	489 dance and		490 Special
	Funds	We	Care	Е	ducation	S	cience	Wo	rkshops	(	Center	Co	unseling	D	onations
\$	706,400	\$	105	\$	578,046	\$	491	\$	23,390	\$	5,000	\$	4,002	\$	500,482
Ψ	-	Ψ	-	Ψ	-	Ψ	-	Ψ	-	Ψ	-	Ψ		Ψ	-
	-		-		_		-		-		-		-		_
	-		-		-		-		-		-		-		-
	-		-		-		-		-		-		-		-
	-		-		-		-		-		-		-		-
\$	706,400	\$	105	\$	578,046	\$	491	\$	23,390	\$	5,000	\$	4,002	\$	500,482
\$	-	\$	-	\$	-	\$	-	\$	-	\$	-	\$	-	\$	-
	-		-		-		-		-		-		1,767		-
	1.505		-		-		-		-		-		-		-
	1,585		-		250,163		-		-		-		-		-
	_		-		-		-		-		-		-		-
	1,585				250,163						-		1,767		
	-		-		-		-		-		-		-		-
	-		-		-		-		-		-		-		-
	-		-		-		-		-		-		-		-
	704,815		105		327,883		491		23,390		5,000		2,235		500,482
	704,815		105		327,883		491		23,390		5,000		2,235		500,482
\$	706,400	\$	105	\$	578,046	\$	491	\$	23,390	\$	5,000	\$	4,002	\$	500,482

# BIRDVILLE INDEPENDENT SCHOOL DISTRICT COMBINING BALANCE SHEET NONMAJOR GOVERNMENTAL FUNDS JUNE 30, 2007

_		4	.91		492		499		Total
Data		Iı	ntel				oundation		Nonmajor
Contro	DI .	Tea	ch the	5	Science	fo	r Education		Special
Codes		Fu	ture	Ir	itiative	I	Excellence	Re	evenue Funds
	ASSETS								
1110	Cash and Cash Equivalents	\$	-	\$	13,148	\$	2,533,691	\$	10,325,170
1220	Property Taxes - Delinquent		-		-		-		-
1230	Allowance for Uncollectible Taxes		-		-		-		-
1240	Due from Other Governments		-		-		-		4,954,715
1260	Due from Other Funds		-		-		-		156,377
1300	Inventories		-		-		-		126,643
1000	Total Assets	\$	-	\$	13,148	\$	2,533,691	\$	15,562,905
	LIABILITIES AND FUND BALANCES								
	Liabilities:								
2110	Accounts Payable	\$	-	\$	-	\$	-	\$	123,107
2150	Payroll Deductions and Withholdings Payable		-		-		-		1,767
2160	Accrued Wages Payable		-		-		-		1,668,236
2170	ther Funds		-		-		33,252		6,112,317
			_		_		_		

	511	Total Nonmajor				
De	ebt Service	Governmental				
	Fund	Funds				
\$	4,481,891	\$	14,807,061			
	1,186,793		1,186,793			
	(162,321)		(162,321)			
	-		4,954,715			
	430,788		587,165			
	-		126,643			
\$	5,937,151	\$	21,500,056			
\$	4,526	\$	127,633			
	-		1,767			
	-		1,668,236			
	-		6,112,317			
	-		21,107			
_	1,289,089	_	1,340,500			
	1,293,615		9,271,560			
	-		126,643			
	4,643,536		4,643,536			
	-		2,484,015			
	-		4,974,302			
	4,643,536	_	12,228,496			
\$	5,937,151	\$	21,500,056			

### BIRDVILLE INDEPENDENT SCHOOL DISTRICT COMBINING STATEMENT OF REVENUES, EXPENDITURES AND CHANGES IN FUND BALANCES - NONMAJOR GOVERNMENTAL FUNDS FOR THE TEN MONTHS ENDED JUNE 30, 2007

203	204	211	213	
Child Care	ESEA Title IV	ESEA I, A	ESEA Title I	
Development	Safe & Drug	Improving	Part B	
Block Grant	Free Schools	Basic Program	Even Start	

_				
	224	225	226	227
	- Part B	IDEA - Part B	IDEA - Part B	IDEA - Part B
	Formula	Preschool	Discretionary	Deaf
			•	

IDEA - Part C

Early

Intervention Communities

### BIRDVILLE INDEPENDENT SCHOOL DISTRICT COMBINING STATEMENT OF REVENUES, EXPENDITURES AND CHANGES IN FUND BALANCES - NONMAJOR GOVERNMENTAL FUNDS FOR THE TEN MONTHS ENDED JUNE 30, 2007

Data Control		390 (LEP) Early Childhood		392 Non-Ed.		393 Texas		394 Pregnancy,		
										Communi
				Codes		Summer Prog.		Based Support		Schools Prog.
	REVENUES:									
5700	Total Local and Intermediate Sources	\$	-	\$	-	\$	-	\$	-	
5800	State Program Revenues		-		600		-		114,830	
5900	Federal Program Revenues		-		-		-		-	
5020	Total Revenues		-		600		-		114,830	
	EXPENDITURES:									
C	Current:									
0011	Instruction		-		600		-		46,605	
0012	Instructional Resources and Media Services		-		-		-		-	
0013	Curriculum and Instructional Staff Development		-		-		-		-	
0021	Instructional Leadership		-		-		-		-	
0031	Guidance, Counseling and Evaluation Services		-		-		-		-	
0032	Social Work Services		-		-		-		-	
0034	Student (Pupil) Transportation		-		-		-		10,148	
0035	Food Services		-		-		-		-	
0036	Cocurricular/Extracurricular Activities		-		-		-		-	
0041	General Administration		-		-		-		-	
0051	Facilities Maintenance and Operations		-		-		-		-	
0061	Community Services		-		-		-		-	
$\Gamma$	Debt Service:									
			_		_		_		_	

### BIRDVILLE INDEPENDENT SCHOOL DISTRICT COMBINING STATEMENT OF REVENUES, EXPENDITURES AND CHANGES IN FUND BALANCES - NONMAJOR GOVERNMENTAL FUNDS FOR THE TEN MONTHS ENDED JUNE 30, 2007

Data Employee M92 -181
Control Health Reading
Todes Insurance Teacher

	npus ivity	Ве	481 cause e Care		482 ocal Deaf ducation	484 Connec Math Scien	cting and	487 Ekshops	488 ironmental Study Center	Guida	189 ance and anseling	490 Special onations
\$ 1,8	898,158	\$	_	\$	287,226	\$	_	\$ 4,235	\$ _	\$	-	\$ 19,709
	-		-		-		-	-	-		-	-
			-				-	 				
	898,158		-	- —	287,226		-	 4,235	 -		-	 19,709
	88,529		-		250,162		_	_	_		-	_
	-		-		-		-	-	-		-	-
	-		-		-		-	1,174	-		-	-
	-		-		-		-	-	-		-	-
	-		-		-		-	-	-		-	-
	-		-		-		-	-	-		-	-
	-		-		-		-	-	-		-	-
1.8	880,153		_		-		_	-	-		-	-
-,	-		_		-		_	_	-		_	-
	-		-		-		-	-	-		-	-
	-		-		-		-	-	-		-	11,661
	-		-		-		-	-	-		-	-
	-		-		-		-	-	-		-	-
	-		-		-			 -	 			 
1,9	968,682		-		250,162		-	 1,174				11,661
	70,524)		-		37,064		-	 3,061	 			 8,048
	_		_		_		_	_	_		_	_
	_		_		-		_	-	-		-	-
	_		_		-		_	_	-		_	-
	-		-		-		-	-	-		-	-
	-		-		-		-	-	-		-	-
	-		-		-		-	-			-	-

### BIRDVILLE INDEPENDENT SCHOOL DISTRICT COMBINING STATEMENT OF REVENUES, EXPENDITURES AND CHANGES IN FUND BALANCES - NONMAJOR GOVERNMENTAL FUNDS FOR THE TEN MONTHS ENDED JUNE 30, 2007

		4	91	49	92		499		Total
Data		In	tel			Fo	undation	I	Nonmajor
Contro	ıl	Teac	h the	Scie	ence	for l	Education		Special
Codes		Fu	ture	Initi	ative	Ex	cellence	Rev	venue Funds
	REVENUES:								
5700	Total Local and Intermediate Sources	\$	-	\$	-	\$	114,249	\$	5,823,330
5800	State Program Revenues		-		-		-		3,576,430
5900	Federal Program Revenues		-		-		-		13,306,085
5020	Total Revenues		-		-		114,249		22,705,845
	EXPENDITURES:								
C	'urrent:								
0011	Instruction		-		-		-		9,556,898
0012	Instructional Resources and Media Services		-		-		-		61,619
0013	Curriculum and Instructional Staff Development		-		-		105,864		1,318,276
0021	Instructional Leadership		-		-		-		695,824
0031	Guidance, Counseling and Evaluation Services		-		-		-		248,754
0032	Social Work Services		-		-		-		62,366
0034	Student (Pupil) Transportation		-		-		-		191,524
0035	Food Services		-		-		-		7,800,974
0036	Cocurricular/Extracurricular Activities		-		-		-		1,880,153
0041	General Administration		-		-		-		104,869
0051	Facilities Maintenance and Operations		-		-		-		21,776
0061	Community Services		-		-		-		132,492
D	Debt Service:								
0071	Debt Service - Principal on Long Term Debt		-		-		-		-
0072	Debt Service - Interest on Long Term Debt		-		-		-		-
0073	Debt Service - Bond Issuance Cost and Fees		-		-		-		-

511	Total
	Nonmajor
Debt Service	Governmental
Fund	Funds
14,853,060	\$ 20,676,390
1,918,085	5,494,515
-	13,306,085
16,771,145	39,476,990
10,771,143	
-	9,556,898
-	61,619
-	1,318,276
-	695,824
-	248,754
-	62,366
-	191,524
-	7,800,974
-	1,880,153
-	104,869
-	21,776
	132,492
8,069,555	8,069,555
7,532,418	7,532,418
971,682	971,682
16,573,655	38,649,180
197,490	827,810
0.005.565	0.005.565
9,805,565	9,805,565
-	376,696
6,026,078	6,026,078
309,394	309,394
-	(104,821)
	(13,425,594)



#### BIRDVILLE INDEPENDENT SCHOOL DISTRICT SCHEDULE OF DELINQUENT TAXES RECEIVABLE FOR THE TEN MONTHS ENDED JUNE 30, 2007 AND FOR THE TWELVE MONTHS ENDED AUGUST 31, 2007

(1)	(2)	(3)	(10)	(20)		
			Beginning		Local	Local
			Balance	Current	Maintenance	Maintenance
Tav I	2 atas	Anconnod	Cartambar L	1 .ze-	Callandana	A-B4!

Last 10 Years	Maintenance	Debt Service	v	/aluation		2006	10	Month	ıs	10	Months	July &	& August
1998 and prior	Various	Various	\$	Various	s	1,404,508	\$		-	\$	18,023	\$	3,668
1999	1.30145	0.23705	3,9	957,901,550		302,607			-		7,891		225
2000	1.38070	0.15180	4,2	270,441,117		271,336			-		5,834		1,178
3000													

. ·	(31)	Debt	Debt	(32)			(40)	<u>E</u> ndine	(50) Ending
	Maintenance	Service	Service	Debt Service	Total	Total	Entire	Balance	Balance
	L								
						Add.			
, x									
									1
	_								
2									
. *									
· <del></del>									
= 1									
		15-17	·		LANGE				
<u></u>									
1									
<b>.</b> 11									

## BIRDVILLE INDEPENDENT SCHOOL DISTRICT SCHEDULE OF EXPENDITURES FOR COMPUTATIONS OF INDIRECT COST FOR 2008-2009 GENERAL AND SPECIAL REVENUE FUNDS FOR THE TEN MONTHS ENDED JUNE 30, 2007

#### FUNCTION 41 AND RELATED FUNCTION 53 - GENERAL ADMINISTRATION

	Account
--	---------

#### BIRDVILLE INDEPENDENT SCHOOL DISTRICT FUND BALANCE AND CASH FLOW CALCULATION WORKSHEET FOR THE TEN MONTHS ENDED JUNE 30, 2007

# BIRDVILLE INDEPENDENT SCHOOL DISTRICT SCHEDULE OF REVENUES, EXPENDITURES, AND CHANGES IN FUND BALANCE BUDGET AND ACTUAL - CHILD NUTRITION PROGRAM FOR THE TEN MONTHS ENDED JUNE 30, 2007


Data Control Codes	 Budgeted Am Driginal	ounts Final	Actual Amounts (GAAP BASIS)	Fi P	Variance With Final Budget Positive or (Negative)	
REVENUES:						
5700 Total Local and Intermediate Sources 5800 State Program Revenues 5900 Federal Program Revenues	\$ 2,892,120 \$ 245,000 3,698,000	2,892,120 245,000 3,698,000	\$ 3,499,753 238,752 4,280,440		607,633 (6,248) 582,440	
Total Revenues	6,835,120	6,835,120	8,018,945	<u> </u>	1,183,825	
EXPENDITURES:						
0035 Food Services	7,405,085	7,505,085	7,800,974	· 	(295,889)	
Total Expenditures	 7,405,085	7,505,085	7,800,974		(295,889)	
1200 Net Change in Fund Balances	(569,965)	(669,965)	217,971		887,936	
0100 Fund Balance - September 1 (Beginning)	2,392,687	2,392,687	2,392,687	,	-	

falles (Haddan Clinidae CVIndelae CVIndelae CVIndelae Sentin Rain (1894) (St. 1818 SEE SEANCE SI)

# BIRDVILLE INDEPENDENT SCHOOL DISTRICT SCHEDULE OF REVENUES, EXPENDITURES, AND CHANGES IN FUND BALANCE BUDGET AND ACTUAL - DEBT SERVICE FUND FOR THE TEN MONTHS ENDED JUNE 30, 2007

Data						tual Amounts AAP BASIS)		iance With al Budget
Control		Budgeted A	Amou	unts	(0)	AAI DASIS)		sitive or
Codes	Original			Final			(Negative)	
REVENUES:								
5700 Total Local and Intermediate Sources	\$	14,302,532	\$	14,302,532	\$	14,853,060	\$	550,528
5800 State Program Revenues		2,042,576		2,042,576		1,918,085		(124,491)
5020 Total Revenues		16,345,108		16,345,108		16,771,145		426,037
EXPENDITURES:								
Debt Service:								
0071 Debt Service - Principal on Long Term Debt		8,069,555		8,069,555		8,069,555		-
0072 Debt Service - Interest on Long Term Debt		10,086,808		9,335,808		7,532,418		1,803,390
0073 Debt Service - Bond Issuance Cost and Fees		30,000		971,773		971,682		91
6030 Total Expenditures		18,186,363		18,377,136		16,573,655		1,803,481
1100 Excess (Deficiency) of Revenues Over (Under) Expenditures		(1,841,255)		(2,032,028)		197,490		2,229,518
OTHER FINANCING SOURCES (USES):								
7911 Capital Related Debt Issued (Regular Bonds)		-		2,021,599		9,805,565		7,783,966
7916 Premium or Discount on Issuance of Bonds		-		-		6,026,078		6,026,078
7917 Prepaid Interest		-		-		309,394		309,394
8949 Payments to Escrow Agent		-		-		(13,425,594)		(13,425,594)
7080 Total Other Financing Sources (Uses)		-		2,021,599		2,715,443		693,844
1200 Net Change in Fund Balances		(1,841,255)		(10,429)		2,912,933		
Fund Balance - September 1 (Beginning)		1,730,603		1,730,603		1,730,603		

3000 Fund Balance - June 30 (Ending)





## REPORT ON INTERNAL CONTROL OVER FINANCIAL REPORTING AND ON COMPLIANCE AND OTHER MATTERS BASED ON AN AUDIT OF FINANCIAL STATEMENTS PERFORMED IN ACCORDANCE WITH GOVERNMENT AUDITING STANDARDS

Board of Trustees
BIRDVILLE INDEPENDENT SCHOOL DISTRICT
Haltom City, Texas

We have audited the financial statements of the governmental activities, each major fund, and the aggregate remaining fund information of Birdville Independent School District as of and for the ten months ended June 30, 2007, which collectively comprise Birdville Independent School District's basic financial statements and have issued our report thereon dated November 6, 2007. We conducted our audit in accordance with auditing standards generally accepted in the United States of America and the standards applicable to financial audits contained in *Government Auditing Standards*, issued by the Comptroller General of the United States.

#### **Internal Control Over Financial Reporting**

In planning and performing our audit, we considered Birdville Independent School District's internal control over financial reporting as a basis for designing our auditing procedures for the purpose of expressing our opinions on the financial statements and not for the purpose of expressing an opinion on the effectiveness of Birdville Independent School District's internal control over financial reporting. Accordingly, we do not express an opinion on the effectiveness of Birdville Independent School District's internal control over financial reporting.

A control deficiency in an entity's internal control over compliance exists when the design or operation of a control does not allow management or employees, in the normal course of performing their assigned functions, to prevent or detect noncompliance with a type of compliance requirement of a federal program on a timely basis. A significant deficiency is a control deficiency, or combination of control deficiencies, that adversely affects the entity's ability to administer a federal program such that there is a more than remote likelihood that noncompliance with a type of compliance requirement of a federal program that is more than inconsequential will not be prevented or detected by the entity's internal control.

A material weakness is a significant deficiency, or combination of significant deficiencies, that results in more than a remote likelihood that material noncompliance with a type of compliance requirement of a federal program will not be prevented or detected by the entity's internal control.

1600 West Seventh Street Suite 300 Fort Worth, Texas 76102-2506 817.332.7905 F 817.429.5936

WWW.WEAVERANDTIDWELL.COM

AN INDEPENDENT MEMBER OF BAKER TILLY INTERNATIONAL OFFICES IN

FORT WORTH HOUSTON

DALLAS

Board of Trustees
BIRDVILLE INDEPENDENT SCHOOL DISTRICT

Page 2

Our consideration of the internal control over compliance was for the limited purpose described in the first paragraph of this section and would not necessarily identify all deficiencies in internal control that might be significant deficiencies or material weaknesses. We did not identify any deficiencies in internal control over compliance that we consider to be material weaknesses, as defined above.

#### **Compliance and Other Matters**

As part of obtaining reasonable assurance about whether Birdville Independent School District's financial statements are free of material misstatement, we performed tests of Birdville Independent School District's compliance with certain provisions of laws, regulations, contracts and grant agreements, noncompliance with which could have a direct and material effect on the determination of financial statement amounts. However, providing an opinion on compliance with those provisions was not an objective of our audit, and accordingly, we do not express such an opinion. The results of our tests disclosed no instances of noncompliance or other matters that are required to be reported under *Government Auditing Standards*.

We noted certain matters that we reported to management of Birdville Independent School District in a separate letter dated November 6, 2007.

This report is intended solely for the information and use of the Board of Trustees, management, the Texas Education Agency and federal awarding agencies and is not intended to be and should not be used by anyone other than these specified parties.

./ ----

WEAVER AND TIDWELL, L.L.P.

Fort Worth, Texas November 6, 2007



1600 West Seventh Street Suite 300 Fort Worth, Texas 76102-2506

OFFICES IN

FORT WORTH

HOUSTON

DALLAS

#### BIRDVILLE INDEPENDENT SCHOOL DISTRICT SCHEDULE OF FINDINGS AND QUESTIONED COSTS FOR THE TEN MONTHS ENDED JUNE 30, 2007

#### **SECTION I – SUMMARY OF AUDITORS' RESULTS**

#### **Financial Statements**

An unqualified opinion was issued on the financial statemen	nts.
Internal control over financial reporting:	
<ul> <li>Material weakness(es) identified?</li> </ul>	Yes <u>X</u> No
<ul> <li>Reportable condition(s) identified that are not considered to be material weakness(es)?</li> </ul>	Yes X None reported
Noncompliance material to financial statements noted?	Yes <u>X</u> No
Federal Awards	
Internal control over major programs:	
<ul> <li>Material weakness(es) identified?</li> </ul>	Yes <u>X</u> No
<ul> <li>Reportable condition(s) identified that are not considered to be material weakness(es)?</li> </ul>	Yes X_None reported
An unqualified opinion was issued on compliance for major programs.	
<ul> <li>Any audit findings disclosed that are required to be reported in accordance with section 510(a) or Circular A-133?</li> </ul>	Yes <u>X</u> No
Identification of major programs:	
84.027A 84.365A	IDEA B Cluster ESEA Title III Part A, English Language Acquisition
<ul> <li>Dollar threshold used to distinguish between type A and type B programs?</li> </ul>	<u>\$ 404,040</u>
Auditee qualified as low-risk auditee?	_X_YesNo

#### BIRDVILLE INDEPENDENT SCHOOL DISTRICT SCHEDULE OF FINDINGS AND QUESTIONED COSTS FOR THE TEN MONTHS ENDED JUNE 30, 2007

#### **SECTION II – FINANCIAL STATEMENT FINDINGS**

NONE

**SECTION III – FEDERAL AWARD FINDINGS AND QUESTIONED COSTS** 

NONE

### BIRDVILLE INDEPENDENT SCHOOL DISTRICT SCHEDULE OF PRIOR AUDIT FINDINGS JUNE 30, 2007

**Finding** 

None

### BIRDVILLE INDEPENDENT SCHOOL DISTRICT CORRECTIVE ACTION PLAN JUNE 30, 2007

Finding Number Corrective Action Plan

NONE

EXHIBIT J-1

#### BIRDVILLE INDEPENDENT SCHOOL DISTRICT SCHEDULE OF EXPENDITURES OF FEDERAL AWARDS FOR THE TEN MONTHS ENDED JUNE 30, 2007

(1)	(2)	(3)		(4)
FEDERAL GRANTOR/	Federal	Pass-Through		
PASS-THROUGH GRANTOR/	CFDA	Entity Identifying	Federal	
PROTECTION	Number	Number	Expenditures	
U.S. DEPARTMENT OF EDUCATION				
Passed Through State Department of Education				
ESEA, Title I, Part A - Improving Basic Programs	84.010A	07610101220902	\$	1,776,438
IDEA - Part B, Formula	84.027	076600012209026600		4,257,679
				25,884

07660e Department of Education



November 6, 2007

To the Board of Trustees Birdville Independent School District Haltom City, Texas

In planning and performing our audit of the financial statements of the governmental activities, the business-type activities, the aggregate discretely presented component units, each major fund, and the aggregate remaining fund information of Birdville Independent School District as of and for the ten months ended June 30, 2007, in accordance with auditing standards generally accepted in the United States of America, we considered Birdville Independent School District's internal control over financial reporting (internal control) as a basis for designing our auditing procedures for the purpose of expressing our opinions on the financial statements, but not for the purpose of expressing an opinion on the effectiveness of the Governmental Unit's Our consideration of internal control included procedures to internal control. evaluate the design of controls relevant to an audit of financial statements and to determine whether they have been implemented, but it did not include procedures to test the operating effectiveness of controls, and accordingly, was not directed to discovering significant deficiencies in internal control. Accordingly, we do not express an opinion on the effectiveness of the Governmental Unit's internal control.

Our consideration of internal control was for the limited purpose described in the preceding paragraph and would not necessarily identify all deficiencies in internal control that might be significant deficiencies or material weaknesses. However, as discussed below, we identified certain deficiencies in internal control that we consider to be control deficiencies.

A control deficiency exists when the design or operation of a control does not allow management or employees, in the normal course of performing their assigned functions, to prevent or detect misstatements on a timely basis. A significant deficiency is a control deficiency, or a combination of control deficiencies, that adversely affects the entity's ability to initiate, authorize, record, process, or report financial data reliably in accordance with generally accepted accounting principles

1600 West Seventh Street Suite 300 Fort Worth, Texas 76102-2506 817.332.7905 F 817.429.5936

WWW.WEAVERANDTIDWELL.COM

AN INDEPENDENT MEMBER OF BAKER TILLY INTERNATIONAL OFFICES IN

FORT WORTH

**DALLAS** 

Birdville Independent School District November 6, 2007

Page 2

in order to adjust receivables and revenue to actual. We also noted a few special revenue resources from which the District is not fully benefiting. We recommend the District implement procedures to ensure that special revenue fund balances are accurate and resources available to the District are utilized.

#### **Internal Service Funds**

Testing of internal service fund revenue during the current audit indicated that prior year revenue was understated. It appears this misstatement occurred because of the manner in which internal service fund entries are recorded. We recommend the District evaluate the method for recording the workers compensation and adjust the process in order to prevent future errors.

#### Year End Closing Entries

Historically the District has relied on the auditors to record many closing entries at the time of the annual audit, which normally include the following:

- 1. Adjusting taxes receivable and deferred revenue in the general fund and debt service funds to actual.
- 2. Adjusting the IBNR liability to actual at year end.
- 3. Adjusting for the proper recording of the issuance of refunding bonds, if any.

While we recognize that the District now has the internal resources to book these adjustments, we recommend that the District ensure that all closing adjustments be made prior to the audit to ensure that the financial statements are materially accurate and all necessary adjustments are recorded timely.

This communication is intended solely for the information and use of management, the Board of Trustees, and others within the organization, and is not intended to be and should not be used by anyone other than these specified parties.

Weaver and Siduell, L.S.P.

WEAVER AND TIDWELL, L.L.P.

BKJ/plh

#### MANAGEMENT RESPONSES

#### Special Revenue Funds

The District is currently performing an extensive review of all special revenue funds. Meetings with all program directors will be conducted to determine the purpose of each fund. District procedures regarding special revenue funds will be revised as needed.

#### **Internal Service Funds**

The District has reviewed it's procedures for recording worker's compensation transactions. These procedures have been revised and implemented.

#### Year End Closing Entries

The District acknowledges that historically many of the yearend closing entries were created and posted by the auditors. With changes in audit practices, these closing entries will need to be created and posted by the District prior to the auditors' arrival. The District has begun preparing a list of additional year end procedures and entries that will need to be completed prior to the beginning of the 2007-2008 audit. The District will develop a schedule from this list to guide their year end procedures ensuring that financial information is updated timely and accurately.